Mid-Winter Recess No School Feb. 19-23

Hotot

February 2024

Visit the BCS website at www.barkercsd.net for current news, information, events, and sports schedules.

Valentine's Day

If you are planning on sending a treat in with your child for Valentine's Day, please only send individually wrapped, store bought treats. Handwritten Valentine's Cards are always welcome!

On Valentine's Day,
Wednesday February 14th, wear Pinks & Reds to get into the festivities!

Barker Music Parents Club's

Pancake Breakfast

February 11th - 8am to 1pm at the Barker Fire Hall There will be Musical Performances by our Music Students & a Basket Raffle! Tickets are \$10 for Adults, \$7 for Kids ages 6-12 and Children 5 & under are free!





Pratt Elementary Yearbooks

Advance orders for the Elementary Yearbook have been sent home!

All yearbooks must be pre-ordered!

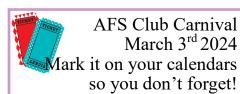
Please return your order form and payment to the Elementary Office by March 22, 2024

WANAMAMAMAMAMAMAMAMAMAMAMAMAMAMAMAMA

Can you believe that it's already the 100th Day of School

February 8th?! Celebrate and wear your class colors!

Class Colors 2023-2024 6th Grade 2030 – Purple 5th Grade 2031 – Orange 4th Grade 2032 - Blue 3rd Grade 2033 – Red 2nd Grade 2034 – Green 1st Grade 2035 – Yellow Kind. 2036 - Purple Pre-K 2037 – Orange



Board of Education Meeting February 12th 7:00pm

BOE Meeting Room

February 8th

100th Day of School! Wear your Class Colors!

BMPC PANCAKE BREAKFAST

February 11th 8a-1p at Barker Fire Hall

> February 14th Wear Red & Pink

Mid-Winter Break February 19th-23rd

School resumes February 27th

As the weather continues
to be cold and wet,
please make sure your
children are prepared for it.
Winter coats, boots,
hats & mittens.
If the weather isn't too cold
or too wet, outside time may
be taken throughout the day.

Do you know a Barker child
who will be 4 years old by

<u>December 1, 2024?</u>
They are eligible to attend
Pratt Elementary's Pre-K Program

Watch for future dates of Pre-K Registration to be **posted in March.**

for the 2024-2025 school year.

YOUR CHILD CAN EARN A FREE MEDIUM PIZZA!

All you need to do is participate in Mark's Pizzeria "Book-Mark's program! It's easy! Help your child meet their reading goal each month. You can read to them or they can read to you! Keep track of your reading on the calendar or form that was sent home with your child. Parents need to sign the calendar/form before returning it to school each month by the assigned due date.

As soon as we receive your child's coupon from Mark's Pizzeria we will send it home for you to redeem.

Happy Reading!!

Sincerely, Mrs. Thibault & Pratt Teachers

February 2724

Sunday	Monday	Tuesday	Wednesday	Thursday	Friday	Saturday
				E	Happy Groundhog Doyl	3
4	5 A	B	⁷ C	8 D 100 th Day of School! Class Color Day!	E	10
BMPC Pancake Breakfast 8a-1p	Board of Education Mtg. 7:00 PM	13 A	Happy Valentine's Day Wear Red & Pink!	15 C	D	17
18	President's Day	20	21	22	23	24
Mid-Winter Recess No School Feb. 19-23						
25	E 26	F	28 A	B		

FEBRUARY

K-6

NAMI FIFTER

2.0.74

STUDINS LIFE

STUDINS

A reminder to Potential Volunteers:

All volunteers must be School Board Approved.

If you have been previously approved, you are <u>still</u> on the list.

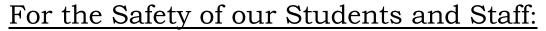
For new applicants, please contact the office to receive an application. Please schedule an appointment to return your application. You will need your license or ID card in order to be Raptored in to our system.

If you would like to know more information, or to inquire if you are already on the board approved list, please call Rachel Anderson at 716-795-3237.

7:45-7:55

Morning Drop Off must be in the 1911 Building Parking Lot.

Please <u>do not park</u> in the Elementary Lot in the morning, as we still have staff arriving at that time and the buses are pulling into and out of the bus loop.



All Visitors MUST report to the Pratt Elementary Main Office

before going anywhere in the building.

Please bring your

License or Non-Driver ID card to sign in and receive a visitor pass and lanyard.

Please sign out before leaving and return the lanyard and pass.

If a teacher is not expecting you, please check with the **Pratt Office** first to make sure a Teacher is available to meet with you.

Thank You!

Morning Drop Off

Morning Drop off is from 7:50 - 8:00 in the

1911 Building Parking Lot

for the children that are being driven to school in the morning. Please adhere to this time frame. School begins at 8:00am, and we need time for the children to make it to their classrooms for the start of the day. Any child that arrives after 8:00am will be marked tardy. Late arrivals must be dropped off at and enter through the Pratt Elementary

Main Entrance.

Afternoon Pick Up

A reminder to parents that the Afternoon Pick Up time is from 2:35 - 2:45pm in the

1911 Building Parking Lot.

Please arrive during this time to pick your child(ren) up and have your Pick Up Tags ready.

If the person that is picking your child up does not have a pickup tag, please notify us by using PickUp Patrol and make sure they bring an ID to show our Aide at dismissal.

Thank you for providing transportation for your child(ren)!



Breakfast with Santa was a hit with our students at Pratt! They even enjoyed a performance by Mrs. Phillip's dance class!

































Santa visited classrooms and delivered books from the PTO to our pajama wearing friends!























HARD WORKER of the Month

Pratt Elementary is on the look-out for **HARD WORKERS** each month to become part of an elite group of students who strive to use positive character traits every day. One student from each grade level will be selected by staff each month.

Those students selected will have demonstrated the designated monthly trait on a regular basis. Each month's trait will begin with a letter from the phrase **HARD WORKER**.

January's trait is **WITTY**.

A Witty student is clever and funny.

Witty students say quick, little funny remarks that are delivered in a playful manner.

February will focus on the trait Organized

An **organized** student is able to arrange, plan and carry through with an event or activity. Organized students keep track of their belongings or materials so that they can be easily found. Students who are organized can work more effectively and are less likely to lose the materials needed to complete a task.

Honest (September)

Ambitious (October)

Reliable (November)

Dependable (December)

Witty (January)

Organized (February)

Respectful (March)

Kind (April)

Encouraging (May)

Responsible (June)

The following students have been selected as January's group of

HARD WORKERS

with the trait

WITTY:

Pre-K: Levi Landry

Kindergarten: Karla Sanchez-Ocampo

1st Grade: Adeline Wahl

2nd Grade: Smyrne Sejour

3rd Grade: Savannah Davis

4th Grade: Eowynn Snell

5th Grade: Dastan Snell

6th Grade: Liam Dickinson









Levi Landry is our Hard
Worker for the month.
He is kind, helpful, and witty!
He is humorous and amusing
when he tells stories and
always makes us laugh.
His unique facial expressions
help tell the story!
We enjoy having Levi in our
Pre-K classroom!
Mrs. Schwab and Mrs. Donovan



Smyrne Sejour is my choice for Hard Worker of the Month for the trait "Witty." Smyrne is such a happy and fun-loving member of our classroom. In conversation, she is always quick to add a funny comment and often makes others laugh. She loves to joke around and helps to keep things light and fun. She is an incredible girl and deserves this recognition. Mrs. Nestoros



Kindergarten's

"Witty Hard Worker"

is Karla Sanchez Ocampo
from Mrs. Voutour's class.

It is easy for Karla to make others laugh. She has a quick and clever mind. Each morning we can depend on seeing that silly smile!

jardín de infantes "Trabajador ingenioso"
es Karla Sánchez Ocampo
de la clase de la Sra. Voutour.
A Karla le resulta fácil hacer reír a los
demás. ella tiene un rapido y mente
inteligente. Cada mañana podemos
depender al ver esa sonrisa tonta!



Savannah Davis is the Third Grade hard worker of the month because of her clever and quick responses. She is always making us laugh and is always a lot of fun! I look forward to having conversations with her throughout the day. She brings so much character and life to our classroom! Congratulations, Savannah!



Our 1st Grade Hard Worker of the Month is Adeline Wahl.
Adeline has a witty sense of humor that is continuously making her friends laugh and smile. Whenever we read in class, Adeline is quick to make great connections and add clever comments to our stories. Adeline comes into school every day with a smile and is eager to learn! Adeline is a pleasure to have in our class!

Mrs. Gilbert



Congratulations to

Eowynn Snell,
our "witty" 4th grade
Hard Worker of the Month!
Eowynn is always able to
make great connections to her
learning, and many times, the
responses can be quite
humorous. She provides a
good laugh to her classmates
and teachers. Great job
keeping all of us in suspense of
what funny thing you may say
next! Mr. Norris



Dastan Snell has been a wonderful addition to our classroom this year! He tries his best everyday to do what is expected of him. He has made a lot of new friends and has made many of us giggle with his quick, WITTY responses. His funny sense of humor always comes at the right time and has helped to make our classroom feel like a family! - Team 5



Liam Dickinson is witty.

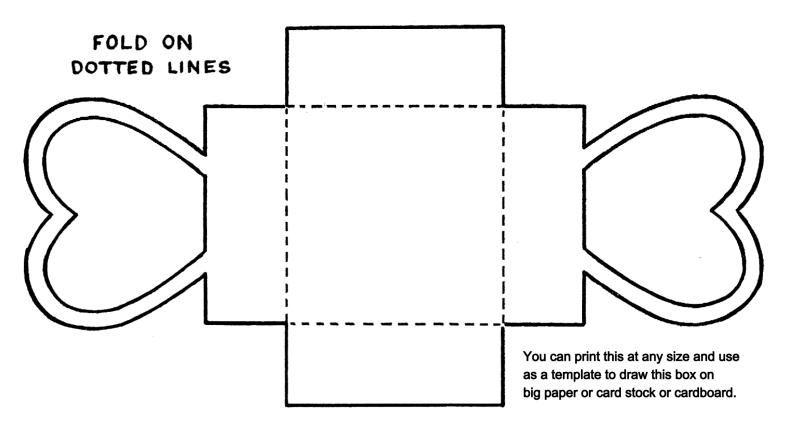
Liam is a person that wins over others by his charming personality. Being able to produce quick, smart comebacks that makes conversation with him fun and entertaining helps him develop friendships with classmates. His responsible, playful attitude makes him a leader in the classroom and someone his classmates can look up to daily.

Keep up the good work, Liam!

Team 6



Front Row: Ewoynn Snell; Levi Landry; Adeline Wahl; Karla Sanchez Ocampo Back Row: Mrs. Love; Savannah Davis; Dastan Snell; Liam Dickinson; Smyrne Sejour



Valentines Heart Box!

Step 1 - Print template, and then trace on to paper of your choice!

Step 2 - Cut out along the edges, and inside the hearts, if you'd like.

Step 3 - Fold along the dotted lines and tape the corners.

Step 4 - If you would like, paste a paper lace doily on the box edges.

Step 5 - Place a treat in the box and give to your friends or family!